
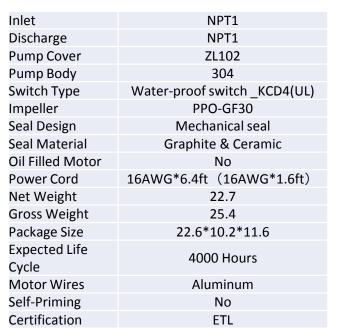
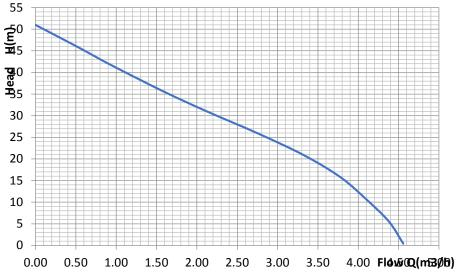
1 1/2 HP Stainless Steel Tankless Booster Pump



Features & Benefits:

- For use on shallow well applications up to 160ft water level.
- Mounted with a pressure regulator.
- Electronic system eliminates the conventional tanks & pressure switch.
- Regulates and controls rate and flow of water.
- Protects pumps from running dry when low water level in well.
- 6ft power cord.
- 2 year warranty.





Model	НР	Voltage	AMP	Discharge NPT(In)	GPH of water @ Total Ft. of Head					Max.Head Ft
					5 ft	10 ft	15 ft	20 ft	25 ft	iviax.nedu Ft
SJS150-1	1-1/2	115	10	1	1200	1000	580	160		165